# Deposit to earn rewards



Sign up and deposit to receive up to 17,500 USDT in bonuses. Exclusive for new users only.

Get it now

# How to Trade and Deposit Cardano (ADA) on BTCC?

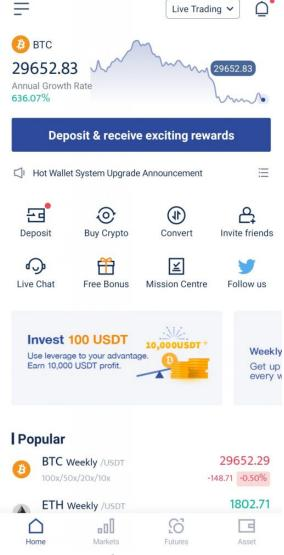
#### Original:

https://www.btcc.com/en-US/academy/crypto-basics/how-to-trade-and-deposit-cardano-ada-on-btcc

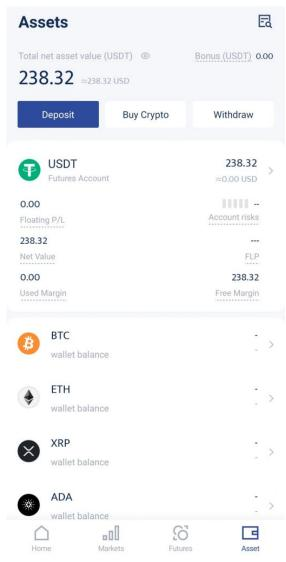
In this article, we will show you how to trade and deposit Cardano (<u>ADA</u>) on BTCC. It's straightforward and doesn't require advanced knowledge to complete the whole process. Let's start it.

## How to make a deposit in ADA?

1. Go to **Home** or **Assets**. Tap **Deposit**.



Tap Deposit on the Home page.

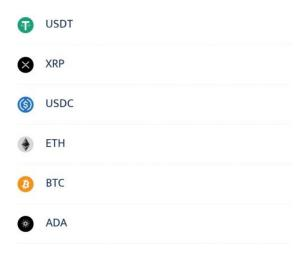


Or go to the Assets page and tap Deposit.

2. You will see a list of deposit currencies available. Choose ADA.

# **Choose your deposit currency**

Please choose the correct crypto and make sure it is the same crypto chosen on the other platform, otherwise, your assets will not arrive or cannot be recovered.



Buy Crypto >

Choose ADA.



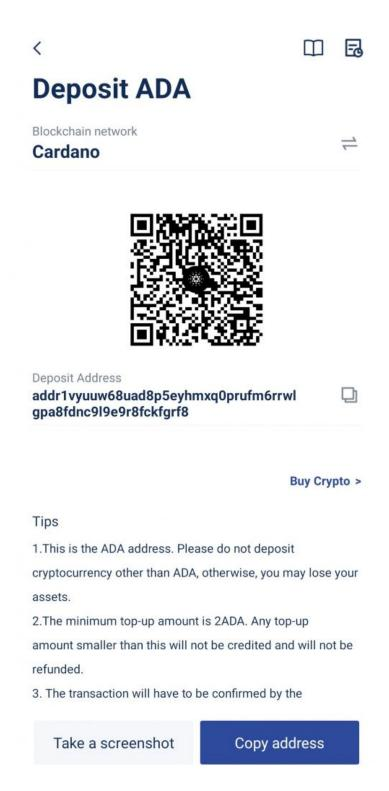
#### Choose the crypto network

Please choose the correct blockchain network and make sure it is the same network chosen on the withdrawal platform, otherwise, your assets will not arrive or cannot be recovered.

Cardano

Tap Cardano.

3. Copy the deposit address by tapping on **the copy icon** or by using the **Copy address** function.



- 4. Leave the BTCC app for now and go to the wallet/exchange where you would like to transfer your ADA from.
- 5. Complete the steps as required on the other platform. Paste your BTCC wallet address when you make the withdrawal.
- 6. Once you've completed the necessary steps on the other platform, go back to the BTCC app. You

#### deposit ADA

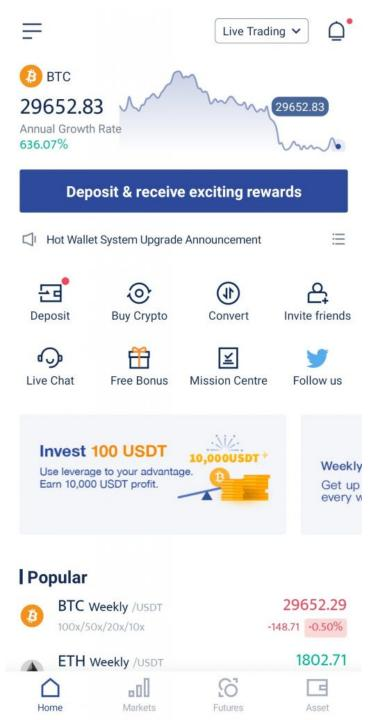


Download App for Android

Download App for iOS

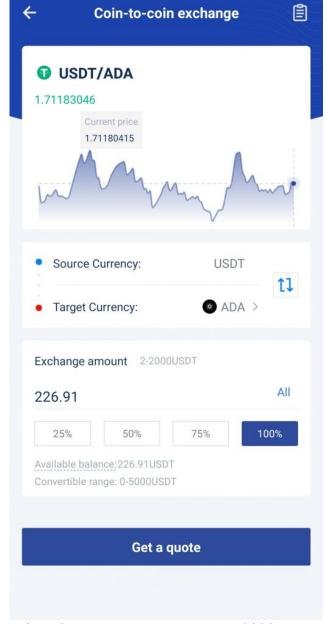
### **How to Convert ADA**

1. Go to **Home** or **Assets**. Tap **Convert**.



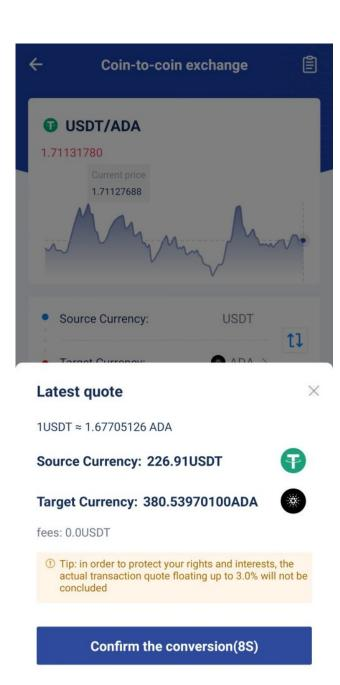
Tap Convert on the Home page for crypto conversion.

2. Select your source currency and target currency. You may choose to convert ADA to BTC, ETH, or XRP, or vice versa.



Select the cryptocurrency you would like to convert.

- 3. Enter the amount you would like to convert.
- 4. Tap **Get a quote** to check the price. Confirm the conversion by tapping on the button.



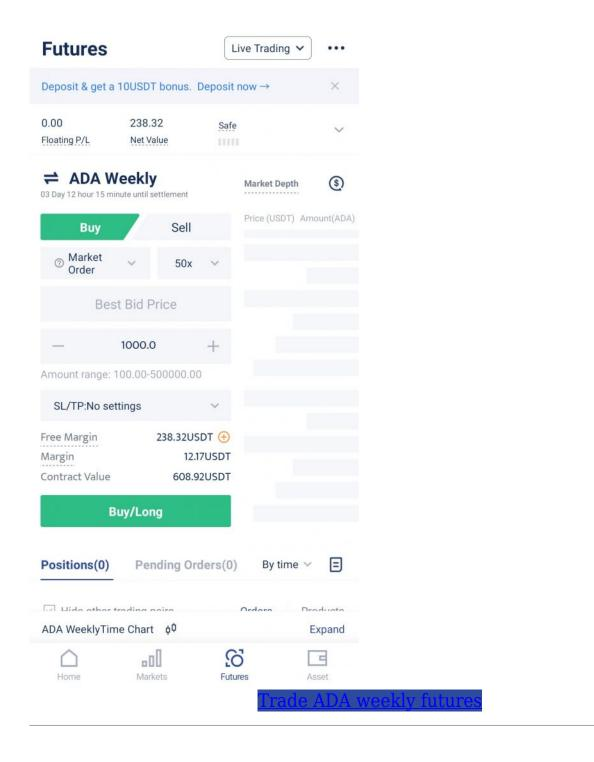
5. Voilà! You've converted your crypto to your desired currency.



# **Trade ADA weekly futures on BTCC**

We offer ADA weekly futures with a leverage of 50x on BTCC. If you're bullish on the coin, tap Buy to open a long position; if you think ADA is going on a downtrend, tap Sell to open a short position.

You can also set your stop loss/take profit targets here to manage your risks.



BTCC also launched tokenized futures this year, allowing users to trade stocks and commodities futures with USDT as the margin.



#### **Read More:**

How to Transfer Crypto from Binance to BTCC

What Is Futures Trading in Crypto? A Guide for Beginners

Wild Cash App by Hooked Protocol: Answer Quiz to Earn \$HOOK

Hooked Protocol Price Prediction: How High Will HOOK Coin Go?

When Will Pi Coin Launch: Pi Network Phase 4 Release Date

Is Pi Network Legit Or Scam: Pi Coin Real Or Fake?

Pi Coin Price Prediction 2025

Gasoline Price Prediction 2022,2030: What Will It Be In Next Five Years?

CRO Crypto Price Prediction 2025: Will CRO Coin Ever Reach \$1?

Luna Classic Price Prediction: Will Luna Classic Reach \$1?

**LUNA Classic Burn: Will LUNC Burn Its Supply?** 

Terra LUNA 2.0 vs. Luna Classic (LUNC): What Are the Differences?

HBAR Price Prediction 2022, 2025, 2030

What Is PoW Ethereum (ETHW)? Your Ultimate Guide

XLM Price Prediction: How High Can XLM Go in 2030?

Metamask Airdrop - To Get \$MASK Token For Free?

Best Bitcoin Casino Free Spins No Deposit 2022

What Is Algorand (ALGO)? A Guide for Beginners

<u>Dogelon Mars Price Prediction: Is Dogelon Mars A Good Investment?</u>