Deposit to earn rewards



Sign up and deposit to receive up to 17,500 USDT in bonuses. Exclusive for new users only.

Get it now

BTCC Sign up - How to Register an Account on BTCC

Original:

https://www.btcc.com/en-US/academy/crypto-basics/btcc-sign-up-how-to-register-an-account-on-btcc

Want to trade crypto futures on BTCC but don't have an account or don't know how to deposit funds into your account? Here's a complete guide on BTCC sign up and BTCC deposit.

BTCC ("BTC & Crypto") exchange has over 11 years of stable and secure operating history after it was founded in 2011. The exchange currently holds licenses in US, Canada, as well as several countries in Europe..

BTCC focuses on being as user-friendly and secure as possible and is designed to suit the needs of both beginners and professionals. Over the years of operation, the exchange has been consistently improving its service quality while also adding new features, making it a solid option for anyone looking to continue or start their crypto journey. Most users who choose the platform do so because of its liquidity, reliability, ease of use, and security.

As one of the best platforms for crypto futures trading, BTCC offers a variety of futures trading options that are sure to bring flexibility to crypto futures traders. Daily Futures, Quarterly Futures, and Perpetual Futures are all available to BTCC users. These can be used in conjunction with leverage or without it, with support for Market/limit/SLTP orders.

The process of trading crypto futures with BTCC begins with registration and log in. In this article, we will show you how to finish the BTCC sign up process, which takes simple steps only. Let's start it.

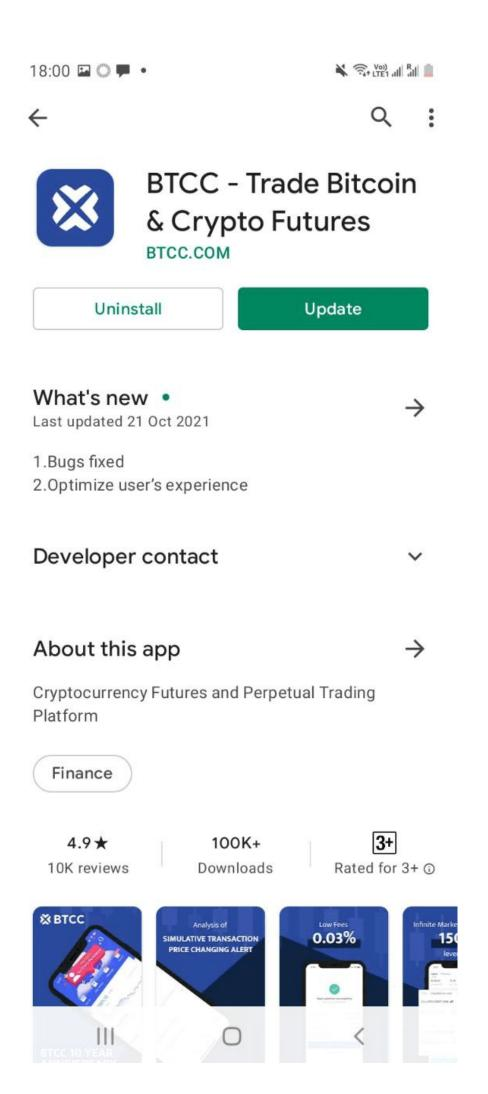
BTCC sign up - How to open a BTCC account

1. Go to <u>Google Play</u> or <u>Apple Store</u> to download the BTCC App. You can also click on any of the banners in our articles to download the APP.

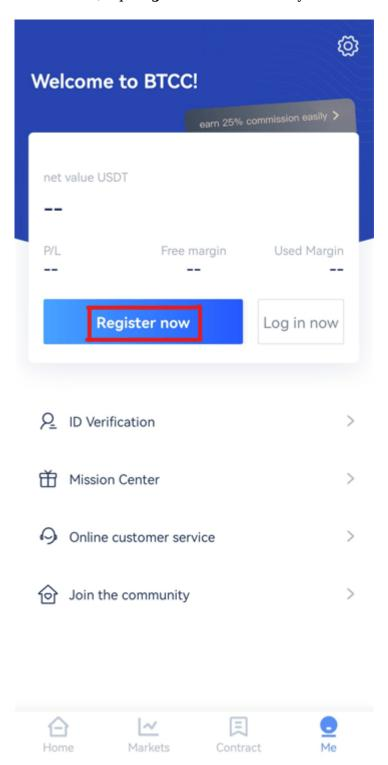


Download App for Android

Download App for iOS



2. After that, tap Register now to create your BTCC account.

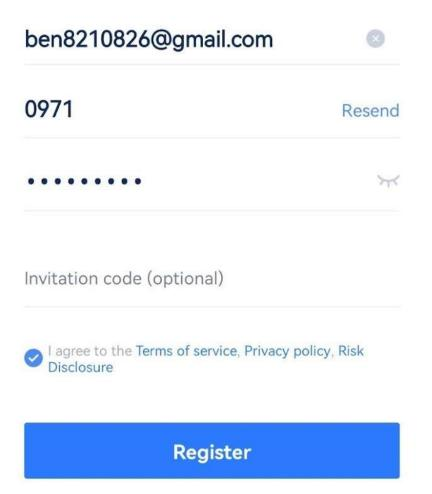


3. Enter your email address and a verification code will be sent to you. Input the verification code and create a password for your account. **Tap to agree** to the terms of service, privacy policy, and risk disclosure. Then **Register** to proceed to the next step.



Login

Email registration

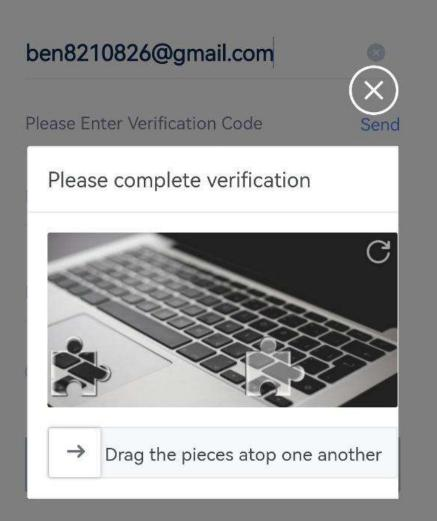


Sign Up with Mobile

4. Complete the verification by dragging the slider.



Email registration



Sign Up with Mobile

5. Verify your identity by taking a photo of your ID.





Verify your identity

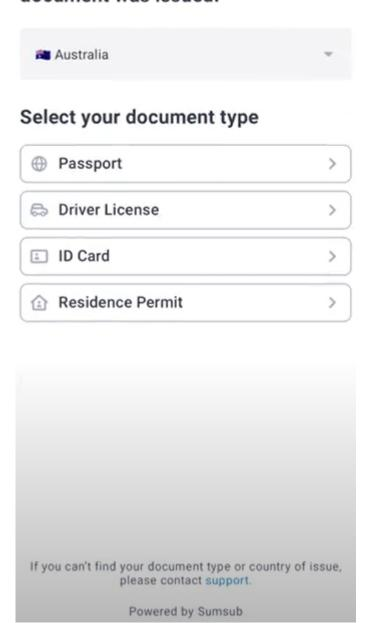
It will only take about 2 minutes

- 1. Take a photo of your ID
- 2. Take a Selfie

By tapping Continue, you accept our Terms and Conditions and agree to our processing of your personal data, as described in the Consent to Personal Data Processing

Continue

Select the country where your ID document was issued.



6. Next, fit your identity document within the camera frame. Tap **Document is readable** to continue with the verification process.










Passport

Make sure that all the information on the document is visible and easy to read

Document is readable

Retake photo

7. Then take a photo of yourself by positioning your face to fit the frame.	



Position your face to fit the frame

8. The system will review your identity document and selfie.	



Verification status

The system is reviewing your documents. This usually takes about 2 minutes.



The verification status will change automatically once the review is complete. If you experience any issues, please contact support.

9. Finally, your data will be accepted after the documents are verified.	





Your data is accepted

Congratulations! Now you have successfully opened an account on BTCC.



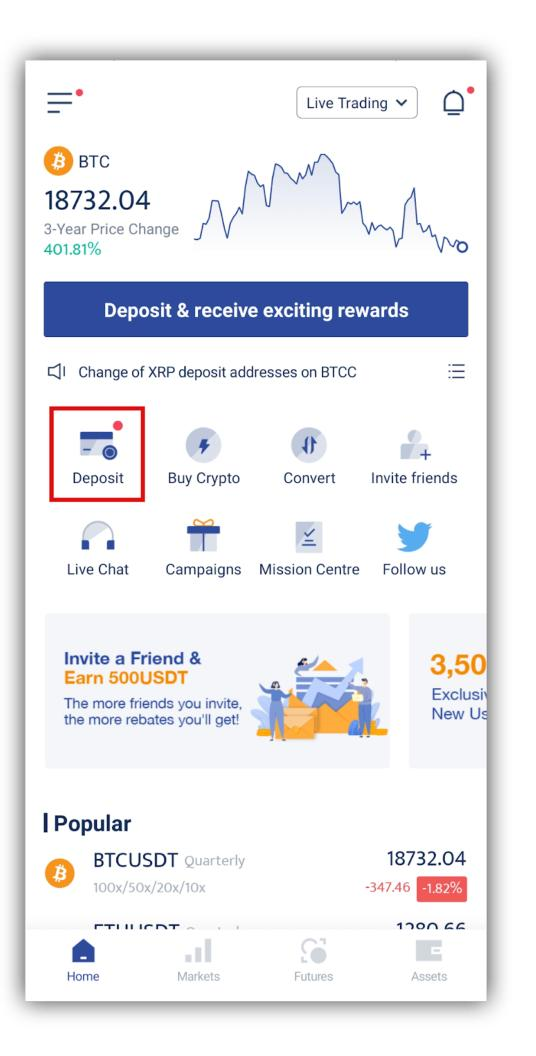
Download App for Android

Download App for iOS

How to Deposit Crypto on BTCC

BTCC offers great deposit bonus and referral bonus for its users. You can check <u>here</u> to learn how to participate the BTCC bonus campaigns and win exciting rewards. Now let's take a look at how to deposit on BTCC.

1. Go to the BTCC app, tap **Deposit** on the home page.

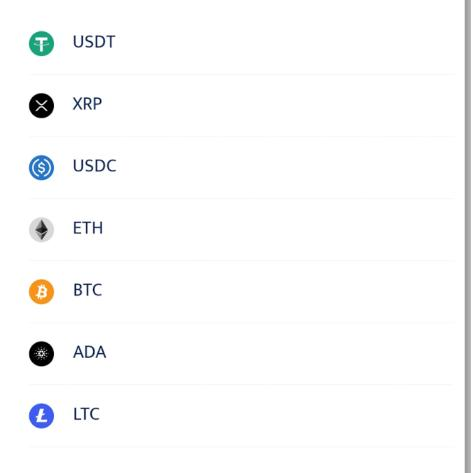


2. Select the cryptocurrency and its network that you plan to deposit into your BTC USDT-TRC20 will be chosen as an example.	C account.

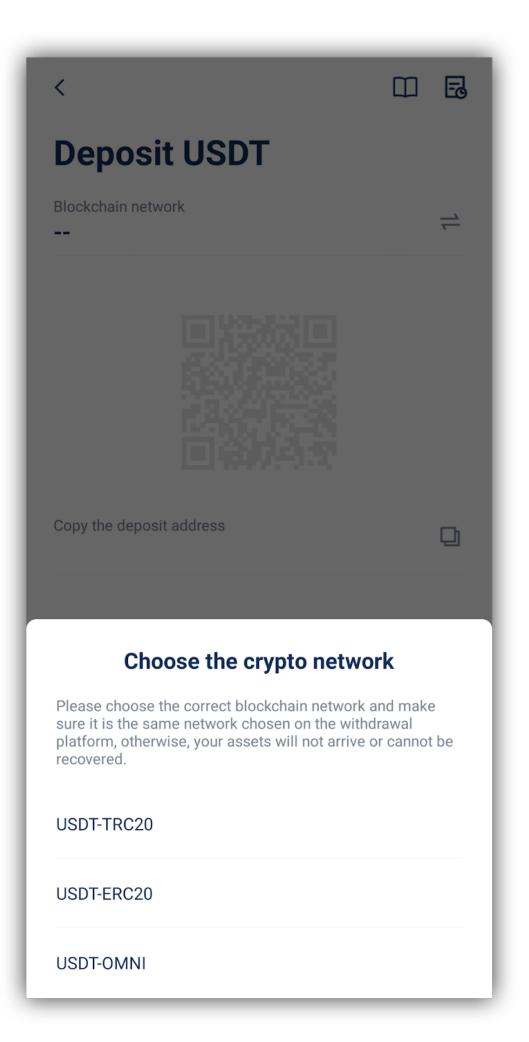


Choose your deposit currency

Please choose the correct crypto and make sure it is the same crypto chosen on the other platform, otherwise, your assets will not arrive or cannot be recovered.



Buy Crypto >



3. Copy the deposit address by tapping on the Copy address button.







Deposit USDT

Blockchain network

USDT-TRC20





Deposit Address

TCagSjAE9deK2AZEA9CsAQgdYgfLurXyi



Buy Crypto >

Tips

- 1.This is the USDT-TRC20 address. Please do not deposit cryptocurrency other than USDT-TRC20, otherwise, you may lose your assets.
- 2.The minimum top-up amount is 2USDT-TRC20. Any top-up amount smaller than this will not be credited and will not be refunded.
- 3. The transaction will have to be confirmed by the blockchain.

Take a screenshot

Copy address

- **4.** Transfer crypto to BTCC. Go to the withdrawal page of your other wallet and paste the address (or QR code) there to deposit funds to your BTCC account. Please make sure that the currency selected is the same as the one you have chosen on the BTCC app, otherwise, it may result in the loss of assets.
- **5.** Enter the deposit amount.
- **6.** Paste the deposit address (and destination tag) that you saved earlier in the corresponding fields.
- 7. Wait for blockchain confirmation. Your deposit should arrive in your BTCC account in no time.

Read More:

BTCC Bonus Campaign - Sign up BTCC to Get 3,500USDT!

When Will Pi Coin Launch: Pi Network Phase 4 Release Date

Is Pi Network Legit Or Scam: Pi Coin Real Or Fake?

ETC Price Prediction 2025-2030: Will Ethereum Classic Go Up?

Ethereum Price Prediction 2025-2030

What Is Futures Trading in Crypto? A Guide for Beginners

Hooked Protocol Price Prediction: How High Will HOOK Coin Go?

Wild Cash App by Hooked Protocol: Answer Quiz to Earn \$HOOK

Metamask Airdrop - To Get \$MASK Token For Free?

LUNA Classic Burn: Will LUNC Burn Its Supply?

Luna Classic Price Prediction: Will Luna Classic Reach \$1?

CRO Crypto Price Prediction 2025: Will CRO Coin Ever Reach \$1?

ADA Cardano Price Prediction 2025, 2030

HBAR Price Prediction 2030: How Much Is HBAR Worth in 2030?

HBAR Price Prediction 2022, 2025, 2030

Best Bitcoin Casino Free Spins No Deposit 2022

<u>Dogelon Mars Price Prediction: Is Dogelon Mars A Good Investment?</u>

What Is PoW Ethereum (ETHW)? Your Ultimate Guide